October 2023 | Special Committee

Florida A&M University COLLEGE OF LAW





TOPICS







Fall 2023
Incoming
Cohort
Profile

Update:
Proposal for
Excellence

Bar Results
July 2023





FALL 2023 INCOMING COHORT PROFILE



Fall 2023 Incoming Cohort Profile

Recruitment | Fall 2023

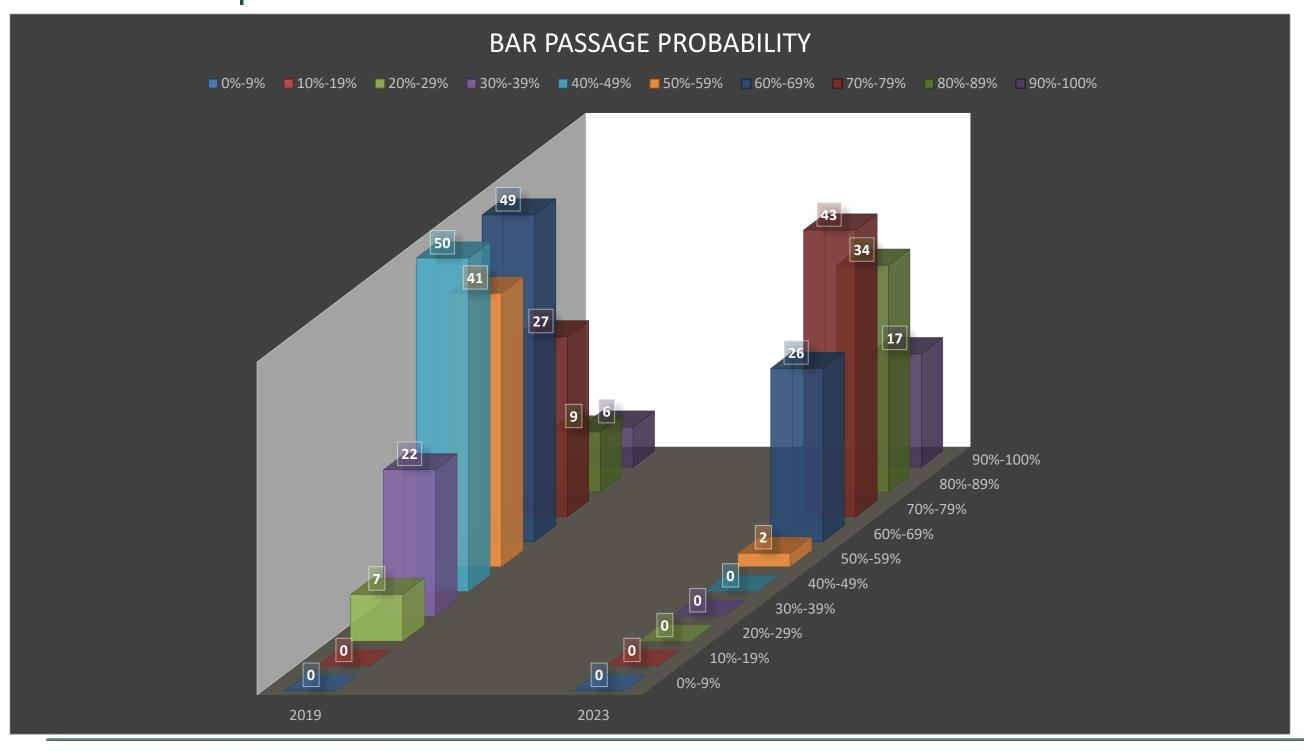
First-year enrollee data is based on the latest report dated August 23, 2023

						LSAT SCORES			GRADE POINT AVERAGE		
Year	Applicants	Admits	1st Year Enrollees	Acceptance Rates	Yield Rate	25th Percentile	50th Percentile	75th Percentile	25th Percentile	50th Percentile	75th Percentile
2017	1,247	659	219	52.85	33.23	144	146	149	2.75	3.09	3.42
2018	1,230	602	187	48.94	31.06	145	146	149	2.79	3.09	3.36
2019	1,204	604	210	50.17	34.77	145	146	149	2.87	3.1	3.43
2020	1.310	443	111	33.82	25.06	145	147	150	3.00	3.3	3.48
2021	1,515	561	130	37.03	23.17	147	149	152	3.15	3.42	3.64
2022	1,519	539	132	35.48	24.49	148	150	153	3.25	3.41	3.66
2023	1,406	467	124			148	151	154	3.24	3.52	3.68



Fall 2023 Incoming Cohort Profile

Recruitment | Fall 2023



Expenditures for this Year ≥ \$430,000 Incoming Scholarships





UPDATE: PROPOSAL FOR EXCELLENCE



Proposal for Excellence: Update

Strategic Priority: Student Success

Expenditures for this Year = ≥ \$875,000 (Recruitment & Retention); ≈ \$120,000 (Teaching Assistants)



Recruitment + Retention



New Admin Hires



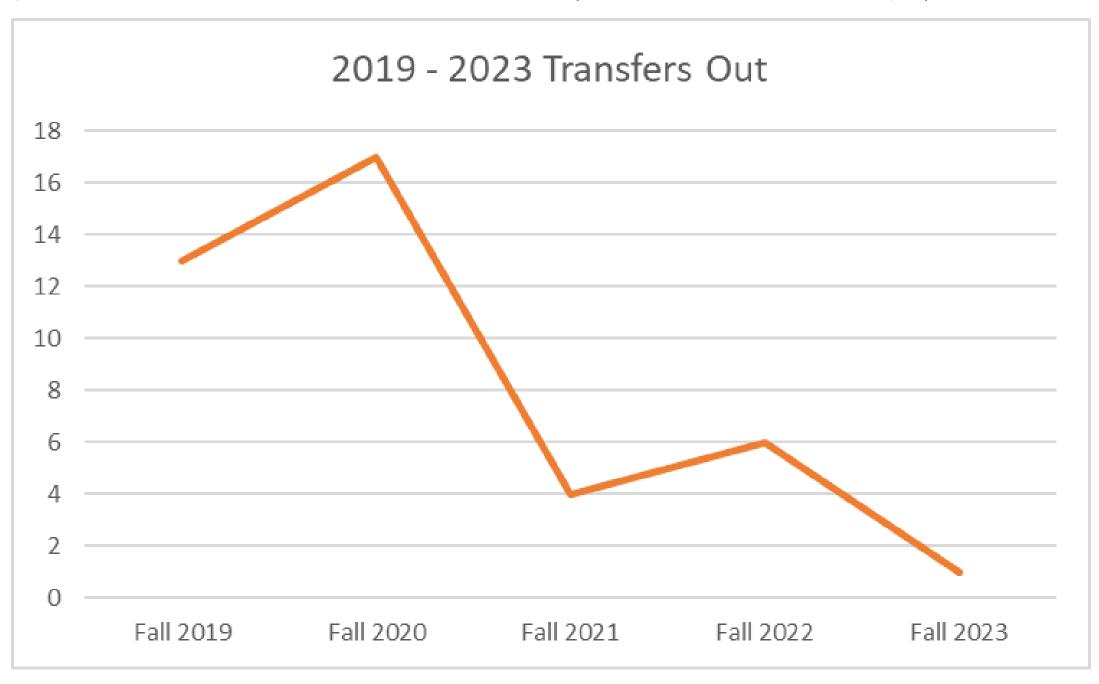
Co-curricular Activities



Proposal for Excellence: Update

Strategic Priority: Student Success

Expenditures for this Year = ≥ \$440,000 (Retention Scholarships)



One student transferred out of the Fall 2022 incoming cohort.



PROPOSAL FOR EXCELLENCE

Budget Snapshot

by Strategic Priority

•	Student	Success
	Oludeiil	Outload

\$7,631,000

Academic Excellence

\$631,000

 Long-term Fiscal Health & Sustainability \$1,627,000

 Organizational Effectiveness & Transormation \$796,000

Leveraging the Brand

\$405,000

What budgetary needs do we have in total?



\$11,090,000



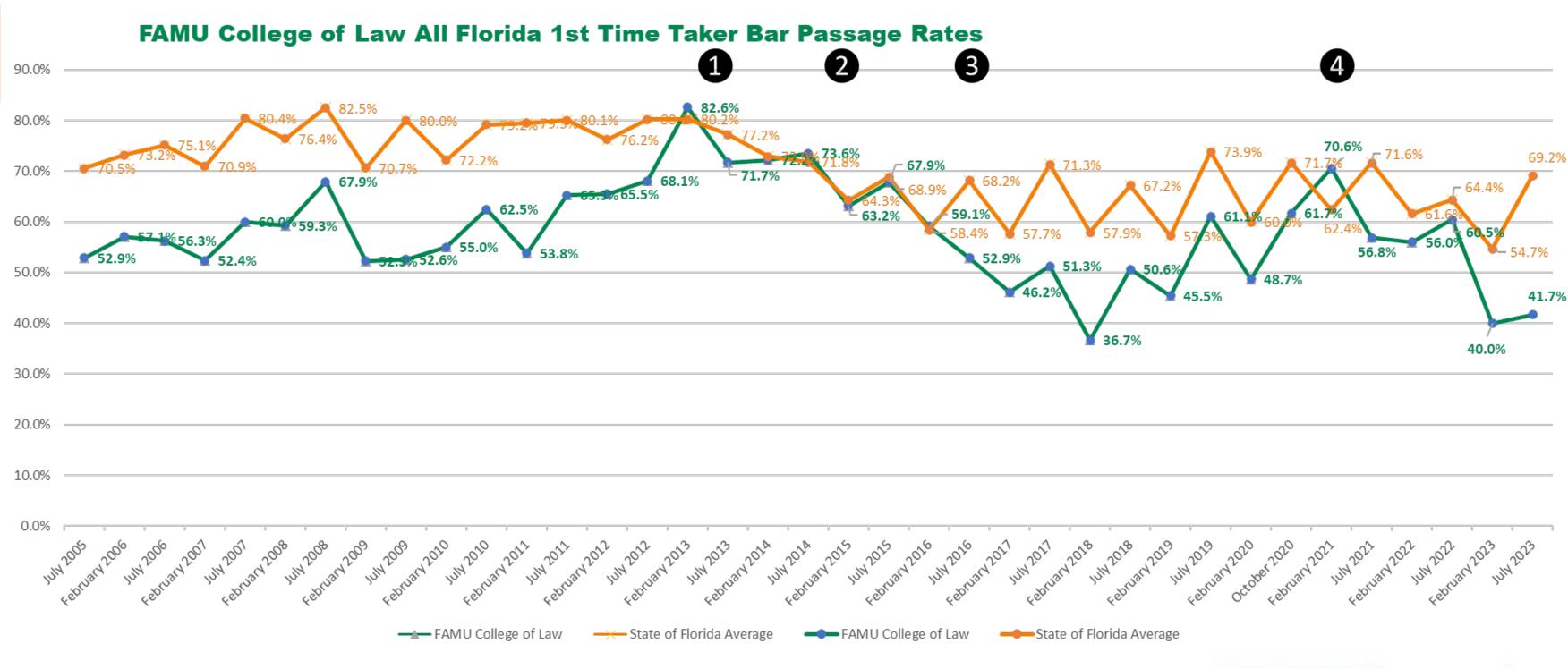


First-time Takers

JULY 2023 BARRESULTS



BAR RESULTS - July 2023 Update





BAR RESULTS • State Comparison Data

First-Time Bar Exam Passage Rates for All Law Schools in the State of Florida

mid

	S
ity	10 II
Univers	Institut
State	System

	JUL '22 Bar Pass Rate	JUL '23 Bar Pass Rate	Δ	2022-23	'20 Median LSAT	'20 Median UGPA	JUL '23 Bar Pass Probab.	Δ	Probab. vs. Actual
Florida A&M University	52.6%	41.7%		10.9%	147	3.3	63%		21.3%
Florida International University	81.2%	91.1%		9.9%	158	3.65	93%		1.9%
Florida State University	74.9%	83.4%		8.5%	161	3.72	95%		11.6%
University of Florida	78.7%	80.6%		1.9%	165	3.84	97%		16.4%
Ave Maria University	71.4%	71.7%		.3%	151	3.37	77%		5.3%
Barry University	49.2%	57.6%		8.4%	148	3.02	55%		2.6%
Florida Coastal	30.8%	50%		19.2%	149	3.12	62%		12%
Nova Southeastern University	54.5%	69.1%		14.6%	152	3.19	74%		4.9%
St. Thomas University	60.5%	59.8%		.7%	150	3.23	68%		8.2%
Stetson University	64%	80.6%		16.6%	155	3.44	85%		4.4%
University of Miami	72%	79.6%		7.6%	159	3.53	92%		12.4%

low

lowest



KEY

highest

high

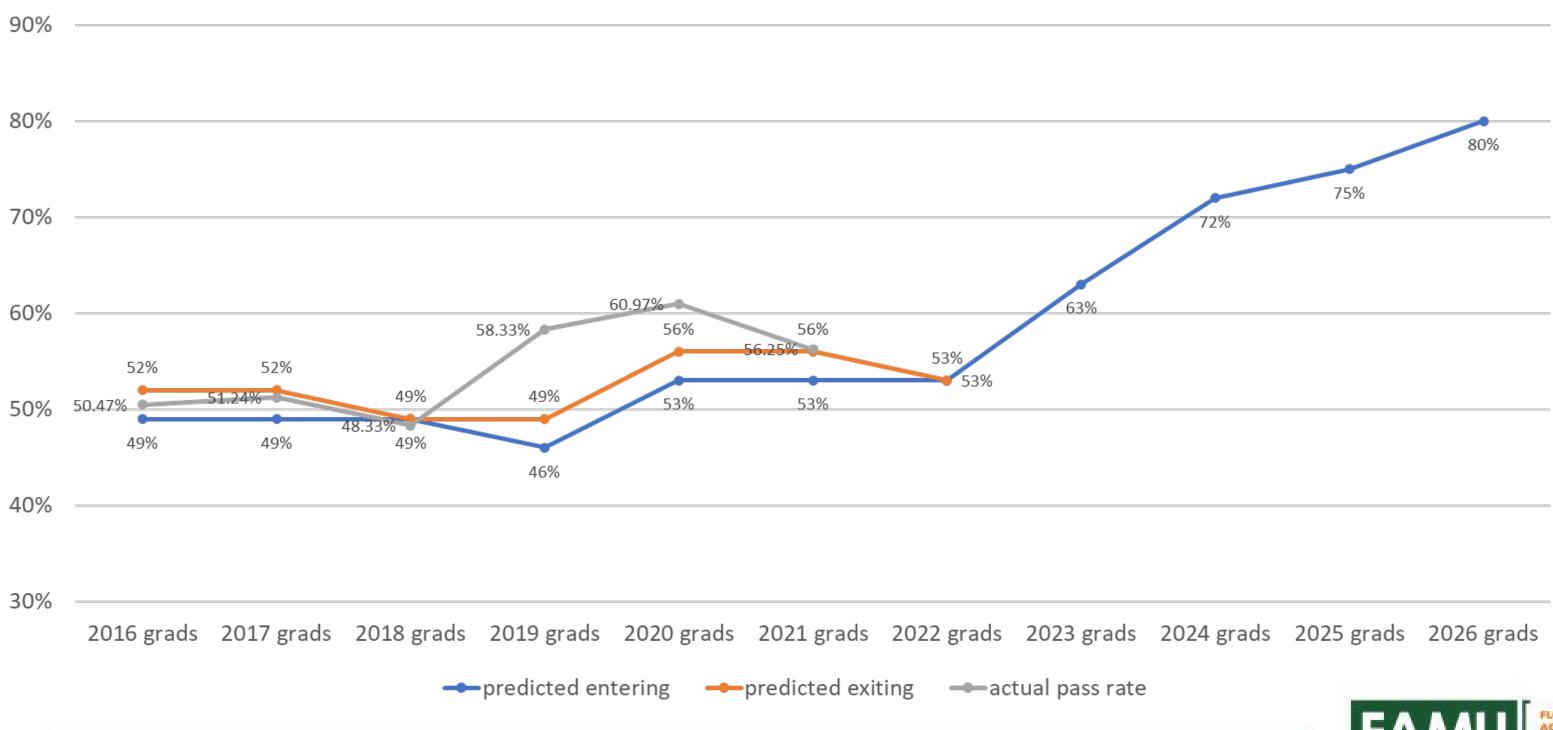
BAR RESULTS • Looking Ahead

INCOMING COHORT	INCOMING CREDENTIALS LSAT/GPA	PROBAB. OF BAR PASS BASED ON Incoming Credentials	ACTUAL 1ST TIME PASS GRADUATING COHORT — 3 YRS. LATER	ULTIMATE BAR PASS RATE
2016	145/3.0	46%	58.33%	78.91%
2017	146/3.1	53%	60.97%	78.57%
2018	146/3.1	53%	56.25%	75.86%
2019	146/3.1	53%	53.57%	
2020	147/3.3	63%	41.7%*	
2021	149/3.4	72%		
2022	150/3.4	75%		
2023	151/3.52	80%		



BAR RESULTS • Looking Ahead

First-Time Passage Rates Compared to Predictions





BAR RESULTS • Looking Ahead

Current Snapshot

Part-time Students (Fall 2020)

- Median LSAT score = 150
- Median UGPA = 3.21

Full-time Students (Fall 2021)

- Median LSAT score = 149
- Median UGPA = 3.44

What can we expect?



Bar exam passage rates to trend up



THANK YOU

QUESTIONS?





October 2023 | Special Committee

Florida A&M University COLLEGE OF LAW



