
December 4, 2024

Strategic Planning & Performance Measures Committee

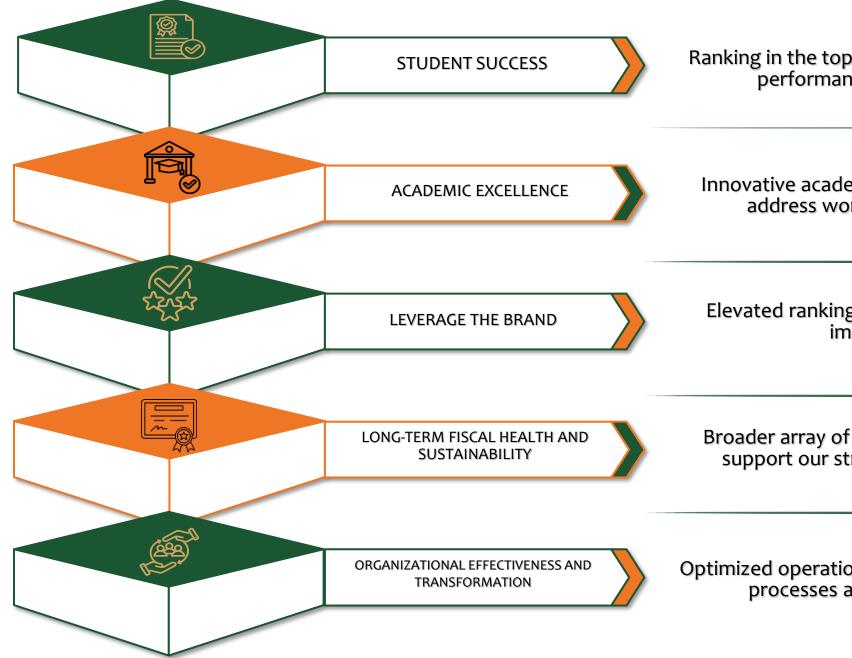
FAMU Board of Trustees Meeting

Roddrick D. Jones, Ph.D. V. P. Division of Strategic Planning, Analysis & I.E.





"Boldly Striking" Strategic Priorities





Ranking in the top-tier of SUS peers on performance outcomes

Innovative academic programs that address workforce needs

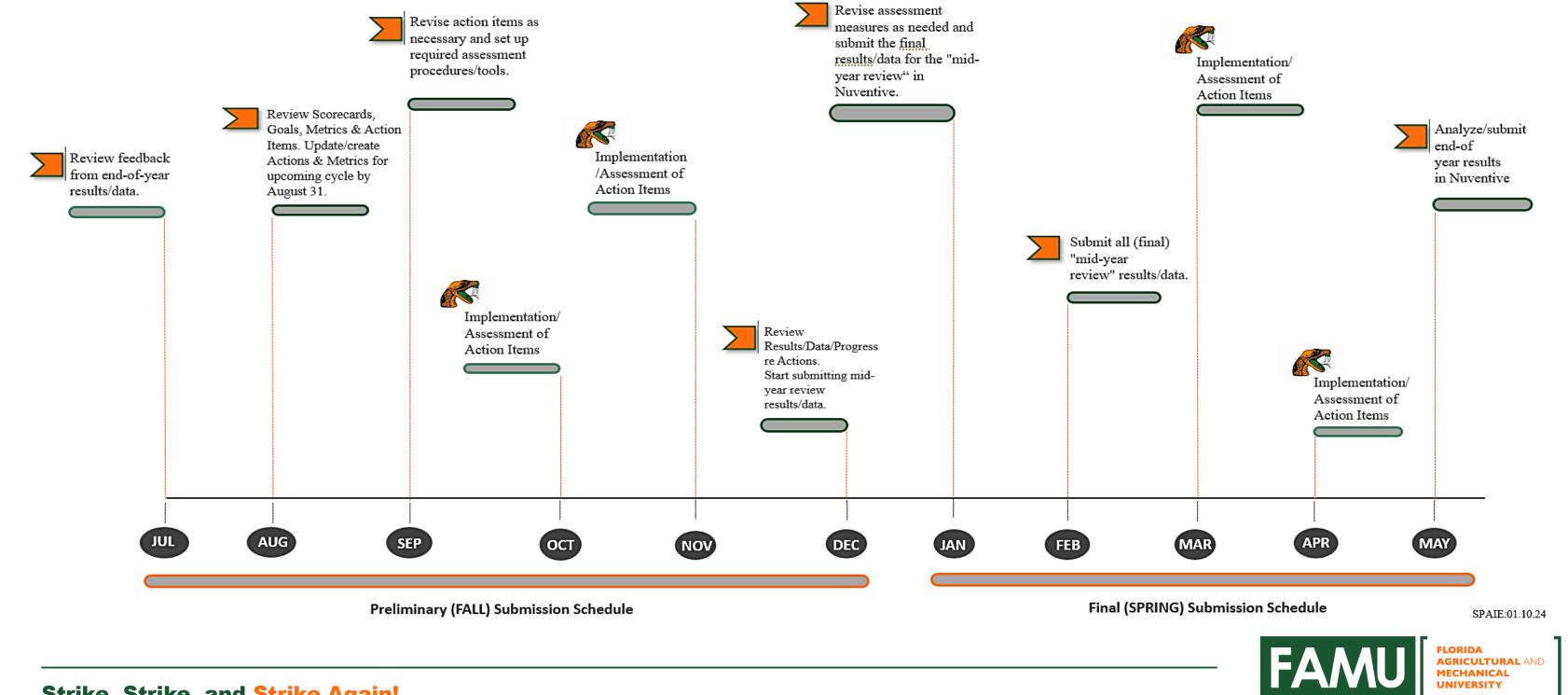
Elevated rankings, reputation, and impact

Broader array of funding sources to support our strategic initiatives

Optimized operations through enhanced processes and innovation



"Boldly Striking" Implementation Timeline



Year 3 Key Initiatives

Student Success

- ✓ FOCUS 2 Career and Education Planning Program
- ✓ Career Conversations
- ✓ New Microcredentialing Coordinator
- ✓ Academic Program Prioritization
- ✓ Program Enhancement Plans
- ✓ Annual Graduate School Feeder Conference
- Employer Advisory Council
- Provost Professorship Program

✤ Academic Excellence

- Research Activities in Post-Tenure Review
- Grant Writing Bootcamps
- Magnetic Resonance Imaging Facility \checkmark
- ✓ AI Council Faculty Development
- ✓ New & Adjunct Faculty Bootcamp
- ✓ Increased Sponsored Research Staff

Org. Effectiveness & Transformation

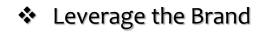
FAMU

- ✓ Analytics Platform & Data Warehouse
- Data Dashboards
- ✓ Undergraduate Student Success Center
- ✓ EAB Edify
- ✓ Compliance Trainings
- ✓ Ongoing Process Reviews









- ✓ FAMU Day at the Capital
- Service Excellence Training (SET) \checkmark
- ✓ Employee Recognition Initiative
- ✓ Internal Operating Procedures
- ✓ Collective Bargaining Agreement
- ✓ FAMU's 40 under 40

Fiscal Health & Sustainability

- Energy Management \checkmark
- ✓ Capital Planning & Project
- ✓ Researchers Listserv
- ✓ HVAC Building Automation System

Strategic Plan Crosswalk

Alignment of FAMU Strategic Priorities with Florida BOG System 2025-30 Strateg					
FAMU STRATEGIC PRIORITIES	Board of Governors Strategic Plan Goals				
	Operational Excellence	Elevating Student Success	World-Class Talent	Capit Areas o	
Priority 1: Student Success	\checkmark	\checkmark	\checkmark		
Priority 2: Academic Excellence	\checkmark	\checkmark	\checkmark		
Priority 3: Leverage the Brand	\checkmark	\checkmark	\checkmark		
Priority 4: Long-Term Fiscal Health & Sustainability	\checkmark	\checkmark	\checkmark		
Priority 5: Organizational Effectiveness & Transformation	\checkmark	\checkmark	\checkmark		

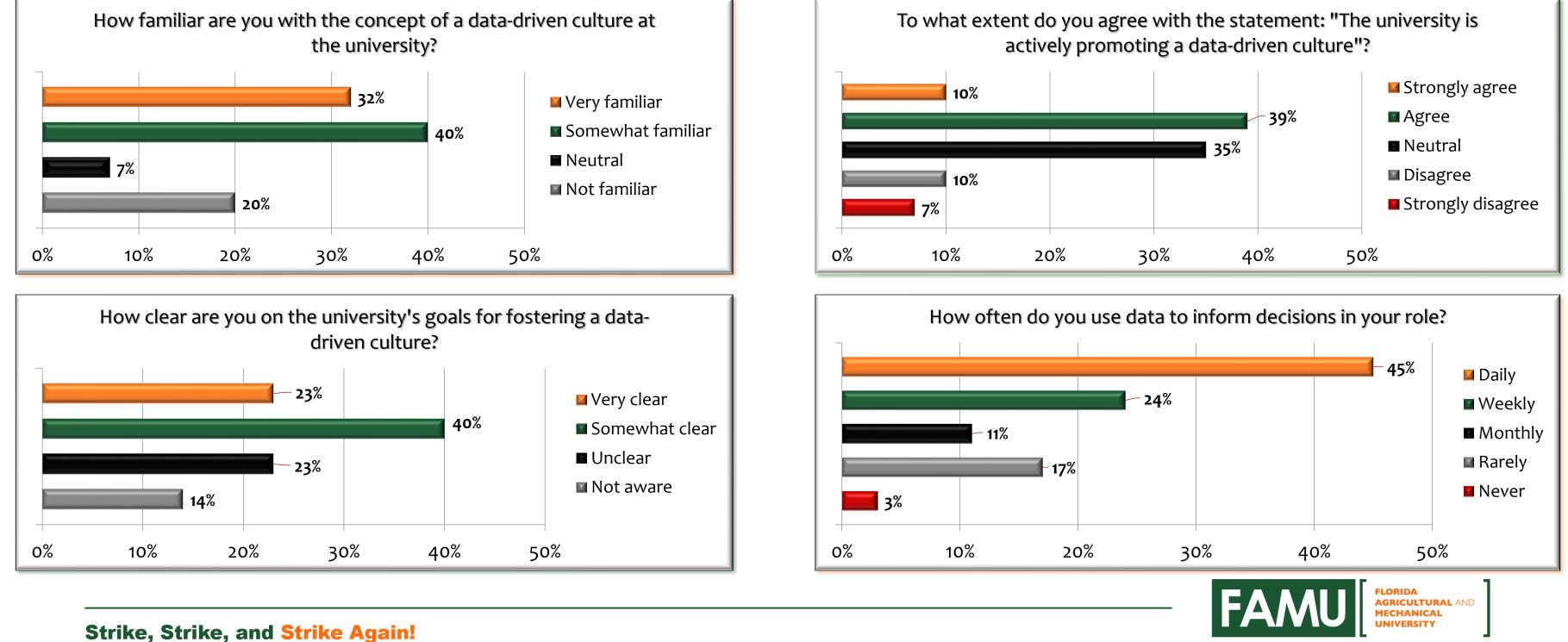
Strike, Strike, and Strike Again!

egic Plan Innovative Research & italizing on of Expertise Economic Development



FLORIDA Agricultural and Mechanical University

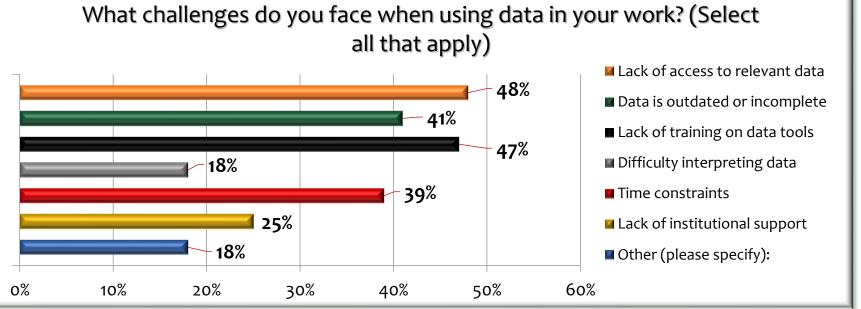
Data Quality Assurance "Measuring Progress in Establishing a Data-Driven Culture at FAMU" (N=156; Total Base = 1089)

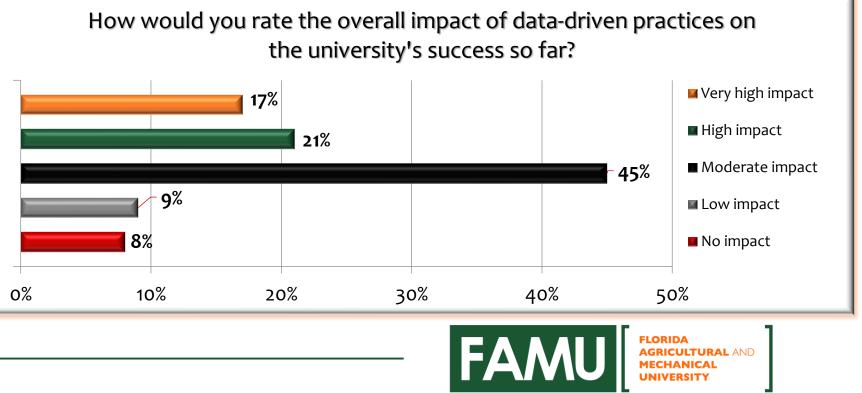


Data Quality Assurance "Measuring Progress in Establishing a Data-Driven Culture at FAMU" (N=156; Total Base = 1089)

In your experience, how effective has the use of data been in supporting your decision-making processes? 44% Very effective 36% Somewhat effective 14% Neutral 4% Ineffective Very ineffective 2% 30% 40% 0% 10% 20% 50% 0%

In your opinion, how valuable is data in improving the following areas? Rate from 1 (not valuable) to 5 (extremely valuable)	Average Rating
Academic Program Performance	4.65
Student Success and Outcomes	4.59
Administrative Efficiency	4.44
Budget and Resource Allocation	4.61
Strategic Planning	4.61
Research and Innovation	4.65





Strike, Strike, and Strike Again!

Interactive Dashboard & Scorecards



KEY PERFORMANCE INDICATORS

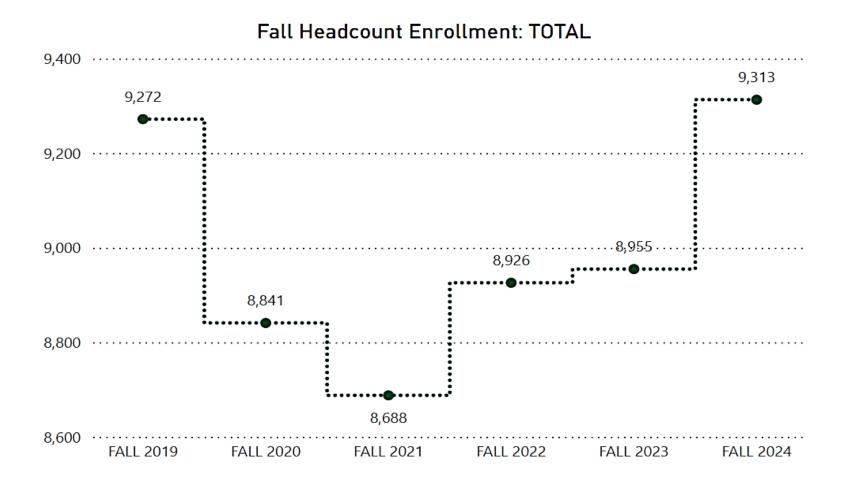
Click images to open details. Actual KPI sequence may vary.





Interactive Dashboard & Scorecards







KPI-12. Fall Headcount Enrollment: Total:

This table reports the total number of students enrolled. These headcounts only include those students who were seeking a degree – unclassified students (e.g., dual enrolled) are not included. The student type for undergraduates is based on the 'Type of Student at Most Recent Admission'. The first-time-incollege (FTIC) student was admitted in the same fall term or in the preceding summer term, including those who were re-admitted as FTICs.

Source: State University Database System (SUDS).



Interactive Dashboard & Scorecards





Welcome to the FAMU Institutional Goals Dashboard!

This Dashboard site contains useful data and graphical insights into the University historical performance and expected outcomes on the goals and metrics identified by the FAMU Board of Trustees. The site includes: 1) The Institution's Scorecard for 2018-19; 2) The President's Annual Goals; 3) The Performance Based Funding (PBF) Metrics; and 4) Strategic Plan/Accountability Plan Metrics.

Institutional Scorecard

Strike, Strike, and Strike Again!

Dashboard and Scorecards president.famu.edu (click on Goals)





AGRICULTURAL AND