



Budget, Finance and Facilities Committee Meeting
March 3, 2021
Presided by Trustee Kimberly Moore

ACTION ITEM:

December 2, 2020 Minutes

Trustee Kimberly Moore

ACTION ITEM:

The Coronavirus Response and Relief Supplemental Appropriations Act (CRRSAA) Budget

Dr. Robertson and Dr. Edington

The Coronavirus Response and Relief Supplemental Appropriations Act (CRRSAA) Budget

Rationale / Background:

An amendment to the FY 2020-2021 Operating Budget is needed for additional Budget Authority in the following budget entity:

Higher Education Emergency Relief Fund (HEERF II) Funds 210 & 211 - \$20,845,563

An allocation from the Coronavirus Aid, Relief, and Economic Security Act (CARES Act) provides for Higher Education Emergency Relief Fund (HEERF II). A budget has been developed in collaboration with the divisions of Academic Affairs, Finance and Administration and Student Affairs. The budget has been approved by the University President's Senior Leadership Team and the University Budget and Planning Council.

Recommendation:

It is recommended that the Board of Trustees approve the amendment to the FY 2020-2021 Operating Budget.

FAMU HEERF II Draft Spending Plan (2/17/2021)

	PAIVIO	A according to the second seco						
	Area	Rationale	Н	HEERF II				
	Financial Assistance	The funding priority for CRRSAA required FAMU to provide at least \$6.5M and prioritized for students with exceptional need. The first awarding tier will encompass students who are Pell eligible (Estimated Family Contribution (EFC) less than \$5,500) as these students have the highest demonstrated financial need. The second tier will be Graduate and Law School students with EFCs under \$5,500. The third tier will be all students who have an EFC between \$5500 and \$12,000. Receipt of funds are not contingent upon students agreeing to use these funds to pay down their balances. They are to be used by students to defray any expenses associated with the Cost of Attendance, such as tuition/fees, room/board, books, personal expenses, transportation, and health insurance.	\$	7,000,000				
Student Support (\$7.76M)	Counseling Services	Will support student mental health services including group sessions, licensed mental health contracted services, tele-mental health, increasing scheduled appointments, and other psychological services. The funding will be used specifically to support student mental health services through OPS contracts with licensed mental health professionals, Well Track interactive self-help therapy, Titanium scheduling, and Well Connect tele-counseling after hours on the main campus, College of Law, Pharmacy Satellite campuses, and out of state students.	\$	246,000				
	Financial Aid Office - Technology and Staffing	The pandemic has stressed the office in terms of increased access to students and other constituents within a virtual environment, along with additional traffic due to the adverse impact of the economic downturn on our student population. The Office requires additional staffing and IT to support the processing of supplemental aid. The request for additional positions and IT support will improve the delivery of financial aid services to our student population. The additional resources will improve processing times, increase efficiency, and help ensure students receive the aid for which they are eligible as expeditiously as possible. Improved access to data will also serve to increase productivity and reduce compliance issues. Currently, the University receives more than \$150M annually in Financial Aid resources for our students.	5	513,000				
Distance Education / Academic	Classroom Upgrades/Instructional Technology	This funding will assist the University with expanding Distance Learning capabilities and instructional technology support. It will be used to upgrade the instructional technology in 50 classrooms, enhance the Canvas Learning Management System, upgrade academic software, and contract with 3rd party services to develop online courses and training programs.	l	1,975,000				
Instruction (\$2.6M)	Technology and Software for Students, Faculty and Staff	Computers, software and technology will be purchased for students, faculty and staff to support remote learning and working. Software packages/licenses and instructional technology will also be purchased for use by academic programs to support instruction and testing.	\$	656,563				
	Auxiliary Revenue Loss (Spring 2021)	Due to the significant decline of in-person traffic, we experienced declines in revenue from the business auxiliary units that provide services to the campus community (e.g., Dining, Parking Services, Copy Service, Bookstore). These offices continue to provide service for in-person and remote campus stakeholders. These funds will be used for operating expenses including repairs, maintenance and staffing for cleaning and sanitization for the Student Center and the Dining Facilities.		3,500,000				
	Technology Upgrades for Contactless Business Operations and Student Services	The funds will be used to provide technology upgrades to the Rattler Card Office, Post Office, Dining Services, and Bookstore services to support contactless operations to reduce potential exposure to COVID-19.	\$	287,000				
Operational Costs	Housing Services Revenue Loss (Summer & Spring 2021)	Due to the significant reduction in on campus housing population, housing revenue declined. These funds will be used for operating expenses of the Department including maintenance, utilities, renovation projects, programming, salaries of student, custodial, maintenance, residence life, and administrative staff.	\$	2,000,000				
(\$10.45M)	PPE & Sanitization Equipment	Funding is needed for UVC lighting for air handlers and fan coils, motion sensors, hands free fixtures, HVAC filters, face masks and shields, sneeze guards, hand sanitizer, electrostatic sprayers, chemicals, and other needed items.	\$	1,400,000				
	Contracted Services	Funds needed for external supplemental contractor for deep cleaning and mitigation.	\$	600,000				
	OPS and Overtime Pay	Hire temporary staff and provide overtime pay to clean and sanitize University facilities in accordance with established CDC and University reopening plan guidelines.	\$	600,000				
	COVID-19 Vaccine Rollout Expenses	Staffing and supplies needed to manage the University's vaccination site.	\$	734,000				
	COVID-19 Testing Laboratory	Staffing and supplies needed to manage the University testing laboratory.	\$	734,000				
	Facilities Enhancements / Utilities for Testing Sites	Repair and maintain facilities, and cover utilities costs at the University's COVID-19 testing sites.	\$	600,000				
		Total:	\$20	0,845,563				

Total: \$20,845,563

ACTION ITEM:

Accounts Receivable Write-offs

Mrs. Tonya Jackson

Accounts Receivable Write-offs

Rationale / Background:

Pursuant to Section 1010.03, Florida Statutes, this is a submission for approval of the accounts receivable write-off list for uncollected receivables recorded prior to June 30, 2021. In each instance the receivable is at least two years old and internal collection efforts have been exhausted or the accounts have been returned by our external collection agency as uncollectible. Accounts older than two years are written off for financial reporting purposes. Records of debt to the University are maintained and students are not allowed to register or obtain transcripts.

In FY2020 the Board approved Student Account write-offs totaling \$2,212,155.45 as compared to \$3,434,389.23 proposed for write-off for FY21. The proposed amount results in an increase of \$1,212,233.78 or 55% in uncollectible accounts from the previous fiscal year.

Recommendation:

The recommendation is for the Board of Trustees to approve the Student Accounts Receivable write-off of \$3,424,389.23 for FY 2020-2021.

ACTION ITEM:

Revision to BOT Policy 2005-05: Preparation and Submission of Budget

Mrs. Nichole Murry

Revisions to BOT Policy 2005-05: Preparation and Submission of Budget

Proposed Board Action:

BOT Review and revise the BOT Policy 2005-05: Preparation and Submission of Budget that has not been revised since December 2009. The threshold for FAMU Board of Trustees approval is currently \$100,000 or 2% of the respective fund. The current policy threshold creates issues with everyday processes due to the low threshold that requires BOT approval.

Recommendation:

Staff recommends that the Board of Trustees approve the revisions to BOT Policy 2005-05 that gives the President the authority to amend the approved operating budgets as necessary to accommodate changes in revenues, expenditures, statutory budget changes, salary increases, health insurance increases, retirement rate increases, and technical amendments without additional Board of Trustees' approval up to a limit of \$1 million.

ACTION ITEM:

Revision to BOT Policy 2008-01A: Enterprise Information Systems Security and Controls

Mr. Ron Henry

Revisions to BOT Policy 2008-01A: Enterprise Information Systems Security and Controls

Rationale / Background:

Review and revise the policy adopted in 2008 to eliminate redundancy and to bring it into compliance with federal guidelines established by the National Institute of Standards and Technology (NIST). The two most common cybersecurity NIST protocols are NIST 800-53 *NIST Privacy Framework and Cyber Security* and NIT 800-171 *Protecting Controlled Unclassified Information in Nonfederal Information Systems*. Additionally, compliance with NIST 800-171 is required for federal research funding and may also become a requirement for all federal funding. Our existing University Policy 2008-01a does not adequately address the basic and derived requirements for NIST 800-53 and NIST 800-171. The proposed modification to BOT Policy 2008-01a specifically identifies that compliance with both NIST 800-53 and NIST 800-171 are the basis of the University's Enterprise Information Systems Security and Controls.

Recommendation:

Staff recommends that the Board of Trustees approve the revisions to University Policy 2008-01A to improve the overall cybersecurity for Florida A&M University as well as clearly identify the goal of compliance with NIT 800-53 and NIST 800-171.

Information Item

Financial Status Report / Quarterly Budget Review

Dr. Alan Robertson
Vice President for Finance and Administration / CFO

FLORIDA A&M UNIVERSITY Financial Status FY20-21 Quarter 2

FLORIDA A&M UNIVERSITY Financial Status FY19-20 Quarter 2

Fund	Fund Name		Approved Budget	Ex P	mbrances and penditures eopleSoft f 12/31/2020		Budget Status (Over) Under	Percent of Budget Expended %		Δr	FY2019-20 pproved Budget		ncumbrances and Expenditures PeopleSoft as of 12/31/2020	Budget S		Percent of Budget Expended %
i unu	r una reame		-1-	40 0	-2-		-3-	-4-	Н	- 4	-1-	_	-2-	-3-		-4-
		Ed	ucation and Ge	eneral			-				•		Education and Ge	eneral		
101	General Revenue	\$	100,412,258	\$	114,270,171	\$	(13,857,913)			\$	103,192,373	\$	123,033,106	(19,8	40,733)	
102	Tuition and Student Fees		67,801,614		30,939,676		36,861,938				67,801,614		30,606,053	37,1	95,561	
104	Educational Enhancement (Lottery)		22,663,971		0		22,663,971				19,881,878		0	,-	81,878	
	Total Educational and General	\$	190,877,843	\$	145,209,847	\$	45,667,996	76%		\$	190,875,865	\$	153,639,159	37,2	36,706	80%
			uxiliary Enterp	riana									Auvilian, Entarn	riana		
110	Housing Trust Fund	А	15.575.659	rises	10.114.171	•	5.461.488			\$	19.239.862	æ	Auxiliary Enterp 12,942,126 \$		97,736	
116	Auxiliary Trust Fund		26,299,530		14,357,267	9	11,942,263			Ψ	33.027.605	Φ	15,761,867		65,738	
601	Housing R&R Fund		1,190,469		1,188,708		1,761				5,107,802		1,526,050		81,752	
603	Auxiliary R&R Fund		3,671,349		181,986		3,489,363				3.181.886		89.752		92,134	
701	Housing Debt Service		381,000		2,646,076		(2,265,076)				4,477,932		3,411,194		66,738	
	Total Auxiliary Enterprises	\$		\$	28,488,208	\$	18,629,799	60%	П	\$	65,035,087	\$			04,098	52%
	•															
	Total Intercollegiate Athletics	\$	6,503,487	\$	5,596,579	5	906,908	86%		\$	10,231,120	\$	7,066,362	3,1	64,758	69%
		_	7.700		17.010					_			55.547. 4			
	Total Concessions	\$	71,790	\$	17,043	5	54,747	24%		\$	241,309	\$	55,217 \$	5 1	86,092	23%
	Total Taskuslamı Fas	\$	1.840.117	•	1.466.060	•	374.057	80%		\$	3,327,952	•	1.906.765		21.187	57%
	Total Technology Fee	.	1,040,117)	1,400,000	\$	3/4,03/	00%	Н	3	3,321,932	Þ	1,300,700 3	1,4	Z1,10/	37%
		Sti	dent Activities										Student Activit	ies		
117	Late Registration Fee (480910)	\$	53.566		25.135	s	28,431			S	77.021	S			30,446	
117	Orientation Fee (482000)	_	247.408	•	106.470	•	140,938			•	389.667	-	288,251		01,416	
	Student Activities - Activities and Services		1		,		,				,		,		•	
117	Fee (43 Series)		3,136,559		1,961,347		1,175,212				3,622,795		2,714,547	9	08,248	
	Total Student Activities	\$	3,437,533	\$	2,092,952	\$	1,344,581	61%		\$	4,089,483	\$	3,049,373	1,0	40,110	75%
			ıdent Financial							_		_	Student Financia			
117	Late Payment Fee Controller (480920)	\$	349,387	\$	180,363	\$	169,024			\$	330,040	\$			37,675	
117	Administrative Expense Fin. Aid (481210)		161,317		99,500		61,817				135,962		146,809		10,847)	
117	Administrative Controller (481220)		243,223		56,460		186,763				194,182		75,843		18,339	
201	Title IV Administrative Expense (410333)		115,382		115,235		147 20.782				199,933 275,000		120,469		79,464	
201 201	College Work Experience Program (410405) Federal Work Study Program (410452))	22,200 825,000		1,418 130,170		694,830				825.000		11,453 228,262		63,547 96,738	
202	Scholarship Fund		33,636,548		17,116,757		16.519,791				42.000.000		19,627,117		72,883	
202	Federal Perkins Loan Program (550100)		33,030,340		17,110,757		10,313,731				42,000,000		13,027,117	22,3	12,003	
301	and other Fund 301		130,000		60,100		69,900				400.000		(2,879)	4	02,879	
901	Other Tuition Assistance Grant (511700)		2,641,472		1,506,209		1,135,263				3,800,000		1,731,368		68,632	
	Total Financial Aid	\$	38,124,529	\$	19,266,212	5	18,858,317	51%		\$	48,160,117	\$			29,310	46%
					•						•					
		Co	ntracts & Gran	its									Contracts & Gr	ants		
118	FAMU DRS Trust Fund	\$	5,215,030	\$	4,285,619	5	929,411			\$	5,768,769	\$	5,313,765	5 4	55,004	
203	Sponsored Research Trust Fund (402210)		82,313,195		76,657,375		5,655,820				60,121,126		53,372,393	6,7	48,733	
	Total Contracts and Grants	\$	87,528,225	\$	80,942,994		6,585,231	92%		\$	65,889,895	\$	58,686,158	7,2	03,737	89%
													<u> </u>			
	Grand Total	\$	375,501,531	\$	283,079,895	s	92,421,636	75%		\$	387,850,828	¢	280,264,830	107.5	85.998	72%
	Siana Iour	Ψ	010,001,001	•	230,013,033	3	JE,4E 1,030	1.370		4	301,030,020	4	200,204,000 4	, 101,3	55,550	12/0

*KEY ASSUMPTIONS
*Salaries are encumbered for 12 months

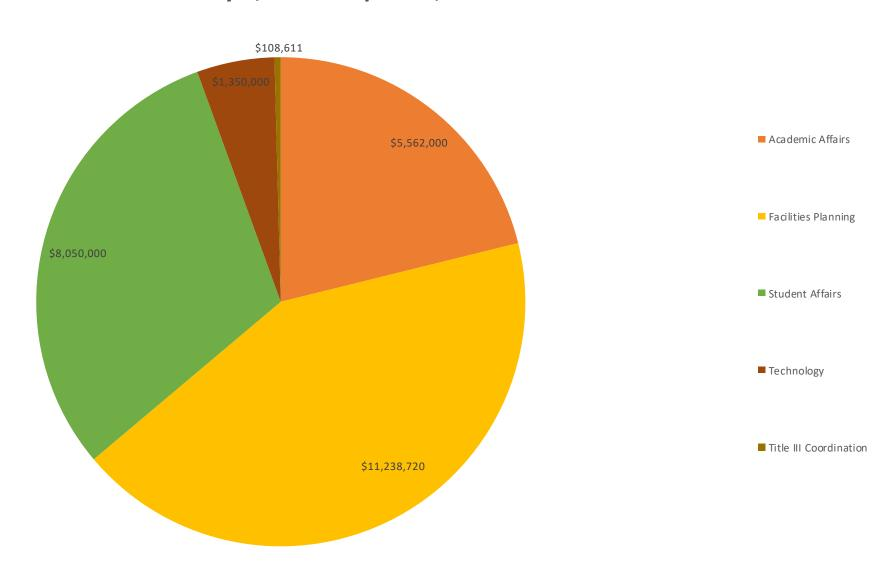
Information Item

COVID 19 Expenditure Report to Date

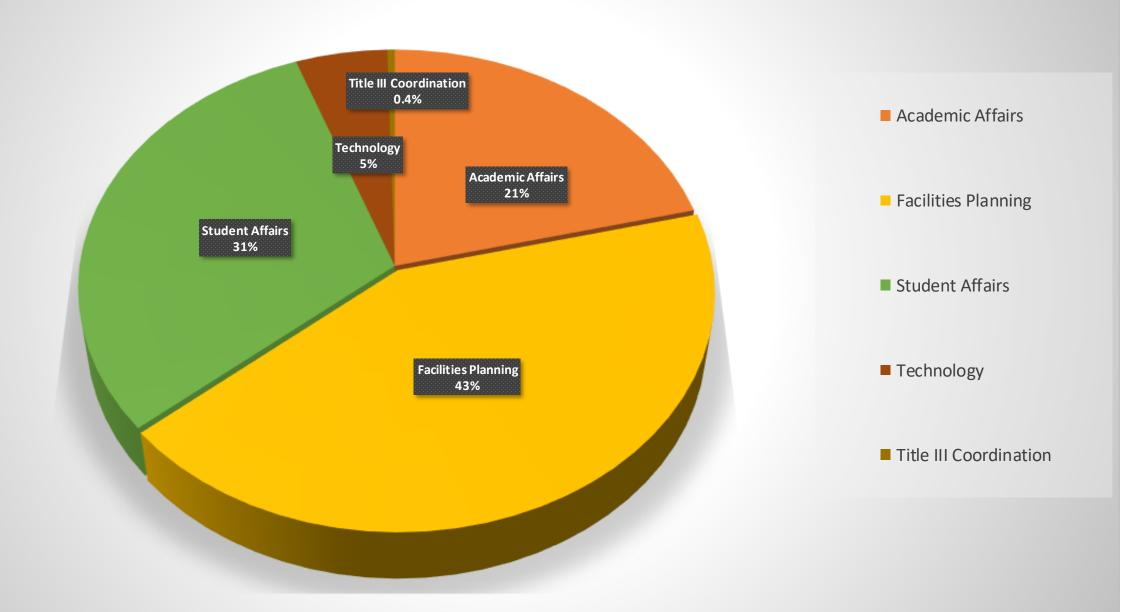
Dr. Erick Akins

CARES Act Initial Funding Distribution

\$26,309,331 May 5, 2020 – April 30, 2021



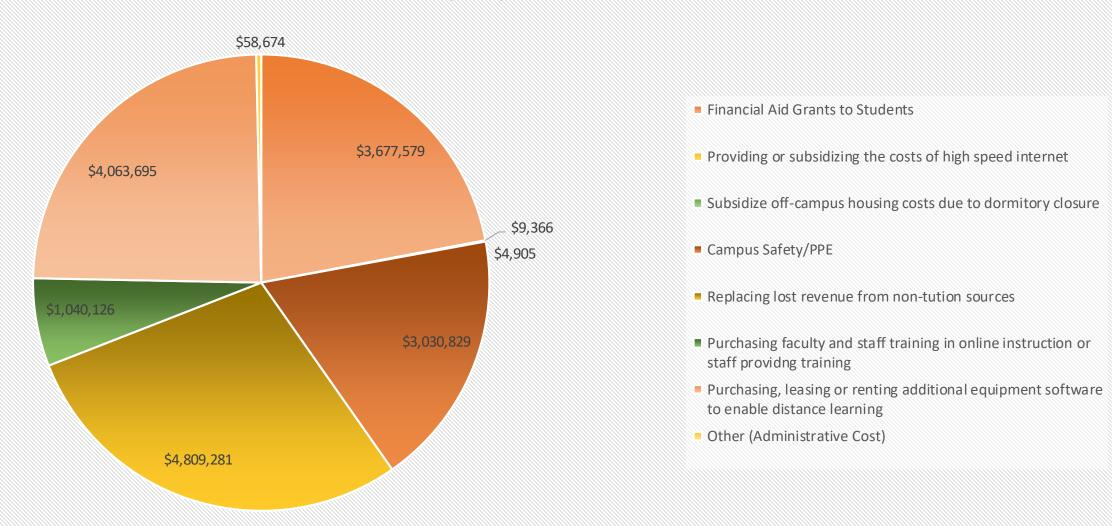
CARES Act Percentage Distribution



CARES Act Quarterly Reporting to the Department of Education May 5, 2020 – February 5, 2021

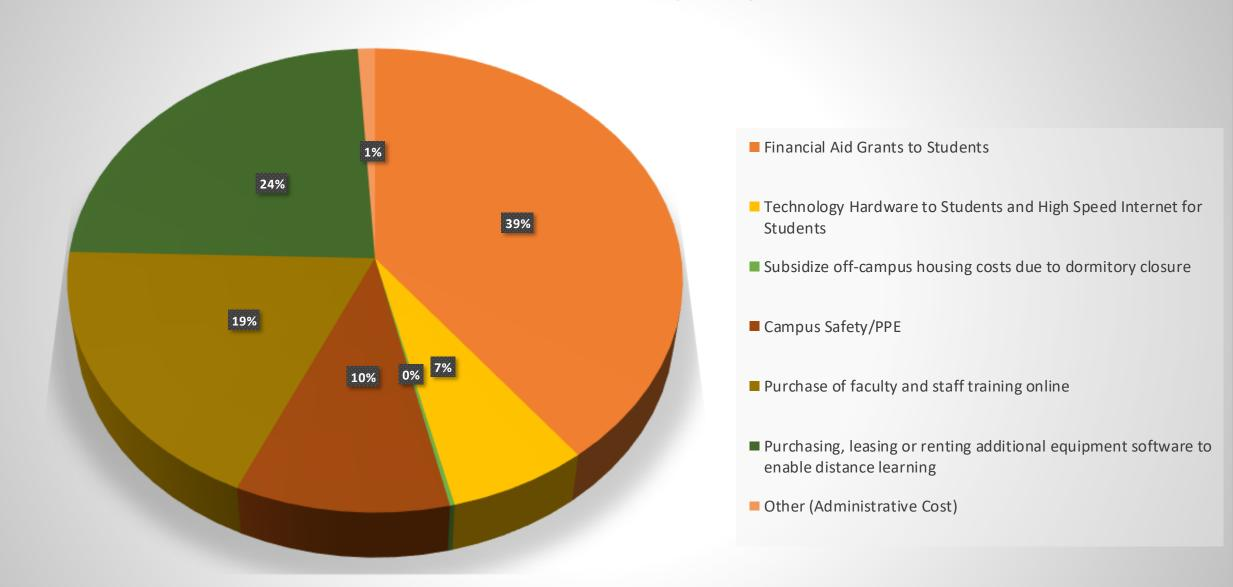
CARES Act Expenditures (Period Ending February 5, 2021)

Institutional CARES Act Spending \$16,694,455



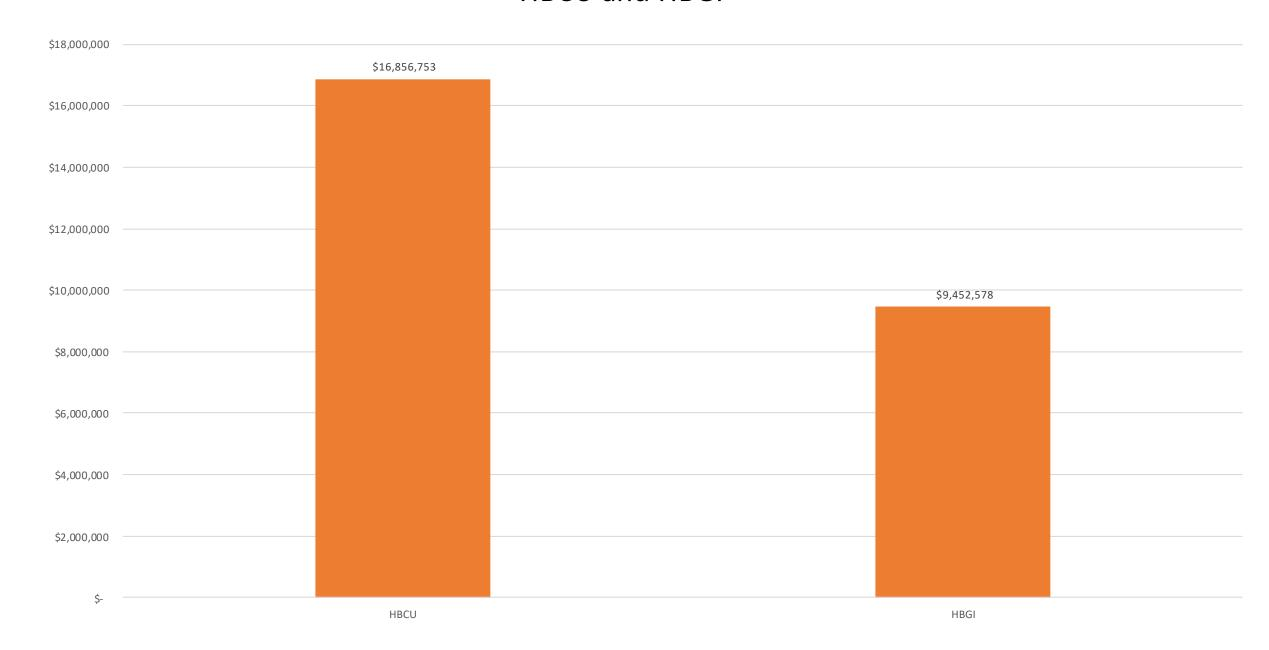
CARES Act Expenditures (Period Ending February 5, 2021)

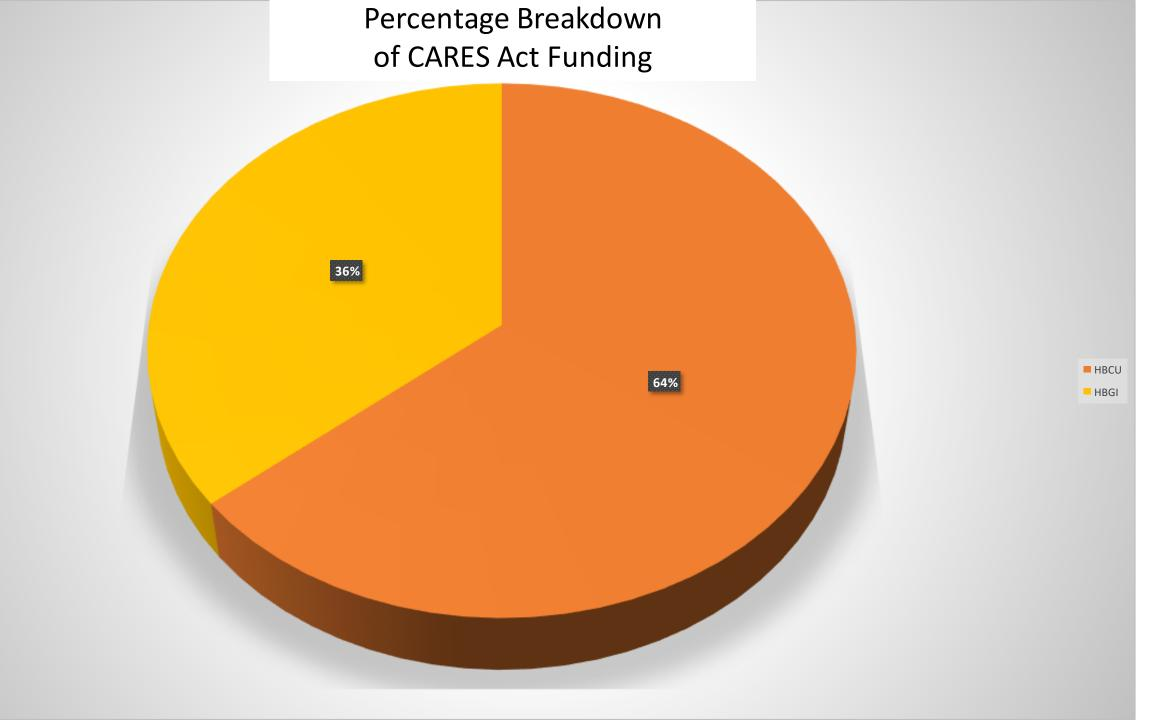
Institutional CARES Act Spending



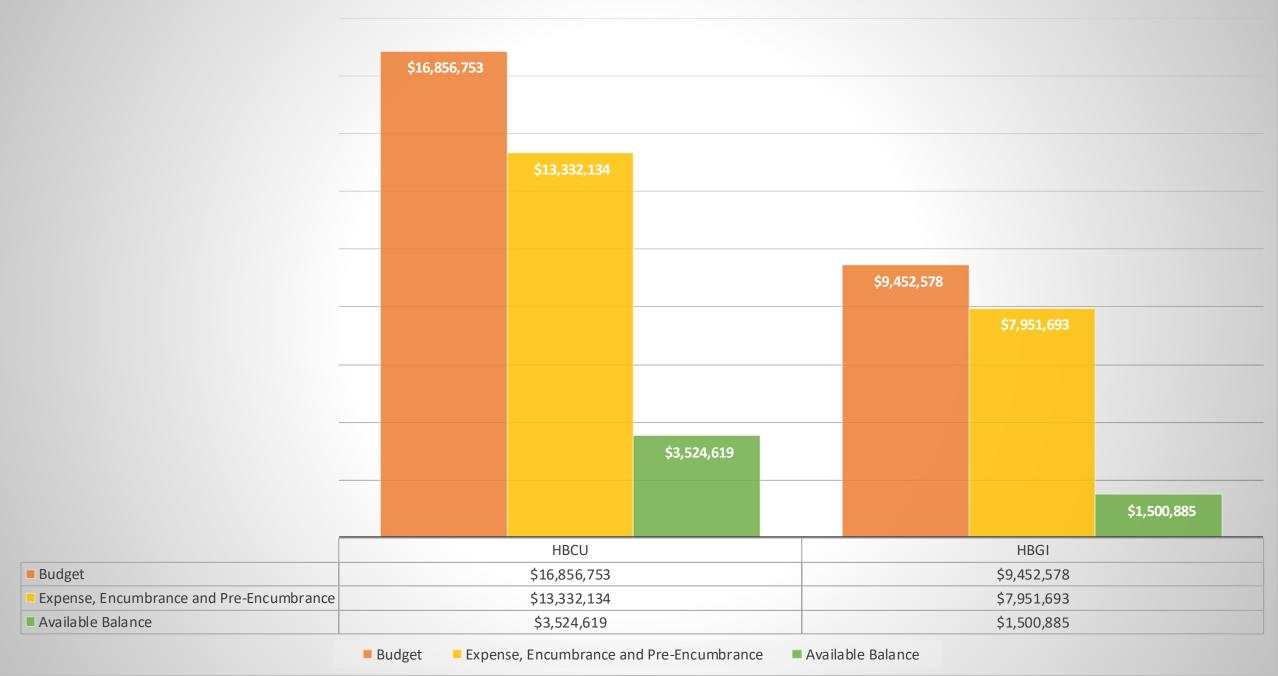
CARES Act Most Recent Spending For following period May 5, 2020 - February 12, 2021

CARES Act Funding HBCU and HBGI

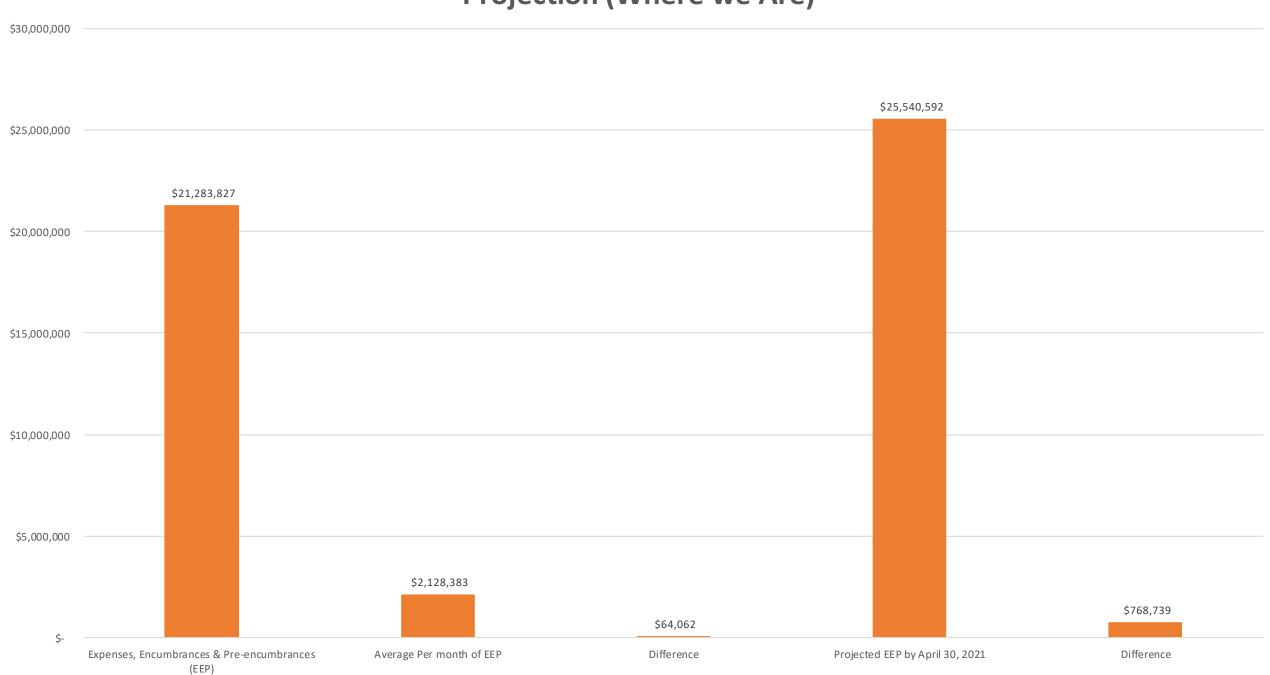




Budgeted vs. Expenses/Encumbrances/Pre-Encumbrances vs. Available Balance



Projection (Where we Are)



Information Item

Project Updates – University Construction / Operations

Dr. Alan Robertson
Vice President for Finance and Administration / CFO

Major Capital Projects Update

- Center for Access and Student Success (CASS)
- **❖** FAMU Student Service Center Dining Hub
- Student Amphitheater
- Bragg Memorial Stadium



Center for Access and Student Success (CASS)





Center for Access and Student Success (CASS)

Project Status Report	: Budget: \$41,000,	Budget: \$41,000,000		Date: 2/18/2021		
Project #:	Project Name:	Univers	ity Project Manager:	Project Status:		
BRFM 337	Center for Access and Student Success	David Ro	osenfeld/Craig Talton			
Design Status (% Complete):	Designer:	Subst	antial Completion Date:	Close Out		
100%	JRA Architects		Nov 18, 2020			
Construction Status (% Complete):	Contractor:	Od	ccupancy Date:			
100%	Ajax Construction	Ajax Construction Dec				
Timely Completion Risk: Mitigation Strategy:	COVID-19, Material Delivery Contractors Following State & Fed	eral Guide	lines			
Project Contracts:	Expenses:	Е	Remaining:			

\$4,314,352

\$2,286,037

\$34,399,611

\$41,000,000



Student Service Center Dining Hub





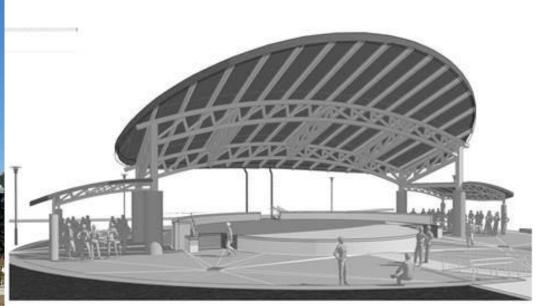
Student Service Center Dining Hub

Project Status Report:		t: Budget: \$10,869,230		Date: 2/	18/2021	
Project#:		Project Name:		ty Project Manager:	Project Status:	
BRFM 343		Student Dining Facility		Elston Peets		
Design Status (% Complete):		Designer:	Substant	ial Completion Date:		
100%	А	ndy Share and Associates	F	eb 22, 2021	Revised Schedule	
Construction Status (% Complete)	:	Contractor:		cupancy Date:		
97%		CTG/Genterra	Feb 28, 2021			
Timely Completion Risk:	Severe	weather, equipment delivery, (COVID-19.			
Mitigation Strategy:		per will work with Auxiliary Ser ted with long lead time equipn		and Genterra weekly	to reduce the ris	
Project Contracts:		Expenses:	Er	icumbrances:	Remaining:	
\$10,869,230		\$7,491,183		\$734,158	\$2,643,890	



Student Amphitheater





Student Amphitheater

Project Status Report	: Budget: \$2,533,54	Budget: \$2,533,541				
Project#:	Project Name:	Univers	ity Project Manager:	Project Status:		
CITF 2019	Student Amphitheater	D	avid Rosenfeld			
Design Status (% Complete):	Designer:	Substan	tial Completion Date:			
100%	GRC Architects	March 19, 2021		Revised Schedule		
Construction Status (% Complete):	Contractor:	Occupancy Date:				
93%	RAM Construction	March 31, 2021				
Timely Completion Risk:	Severe weather and delivery of materia	als				
Mitigation Strategy:	None					
Project Contracts:	Expenses:	Encumbrances:		Remaining:		
\$2,533,541	\$2,383,340	\$150,178		\$150,178		\$0

Bragg Memorial Stadium





Bragg Memorial Stadium

Budget: \$10,000,0	Budget: \$10,000,000		8/2021
Project Name:	University Project Manager:		Project Status:
Bragg Stadium Renovation	n Renovation Bodie y		
Designer:	Substan	tial Completion Date:	
Barkley Engineering	-		RFQ/RFP Process
Contractor:	Occupancy Date:		
Ram Construction		-	
	Project Name: Bragg Stadium Renovation Designer: Barkley Engineering Contractor:	Project Name: University Bragg Stadium Renovation Bodie Designer: Substan Barkley Engineering Contractor: Oc	Project Name: Bragg Stadium Renovation Bodie young/Elston Peets Designer: Substantial Completion Date: Barkley Engineering - Contractor: Occupancy Date:

Timely Completion Risk: Severe weather, material delays, COVID

Mitigation Strategy: Identifying critical path materials that could impact the schedule

Project Contracts:	Expenses:	Encumbrances:	Remaining:
\$308,175	\$98,850	\$209,325	\$9,691,825

Information Item

Duke Energy / Brooksville Update

Dr. Fred Gainous, Executive Director Brooksville Agricultural and Environmental Research Station

Introduction

- In March 2019, the Florida A&M University (FAMU) Board of Trustees (BOT) and Duke Energy Florida ("DEF") entered into a ground lease for not more than 800 acres at the Brooksville Agricultural and Environmental Research Station to determine the feasibility of building and operating a 75 megawatt solar energy plant.
- The due diligence period was 24 months and expired February 28, 2021.
 Duke energy has paid the University \$32,000 per year for each year of the due diligence period.
- Duke Energy will need to request an extension of the due diligence period.

Due Diligence Has Revealed

- If the 74.9 megawatts of proposed Solar Farm electricity were to be added to the interconnection point with Withlacoochee Electric Cooperative, the surge would put Withlacoochee Electric Cooperative at 101 percent of its maximum load.
- In the formative planning for the interconnection with Withlacoochee, Duke Energy Florida estimated that it may cost approximately \$10 million dollars to connect. However, after several engineering studies by Duke Energy engineers, the cost was revised upwards to approximately \$50 million dollars. This would make the project cost prohibitive for Duke Energy Florida requiring DEF to abandon the project.

Proposed Solution

- Duke Energy Florida is currently undertaking a fifth Interconnection Study.
 The internal planning team of Duke Energy has come to the conclusion that
 there is a way to remove the interconnection cost away from Duke Energy
 Florida and provide for the cost to be carried by the Duke Energy parent
 corporation. If so, the cost of the Interconnection would become the
 responsibility of Duke Energy Corporate and allow the project to move
 forward.
- Duke Energy is expecting to have completed the fifth Due Diligence Study during the month of February 2021. If the conclusions of the study prove the assumptions upon which all current hypothesis are based, the project completion date remains unchanged 2023.

Due Diligence Agreement

All information will be forwarded to President Larry Robinson for appropriate action. The ground lease provides for a one year extension of the due diligence period upon 30 days notice, a \$3,000 extension fee and \$32,000 in additional annual rent.

Information Item

Housing Facilities Update

Dr. Jennifer Wilder Director, University Housing

Projections

Summer 2021

Summer School Beds = 232

Fall 2021

- Full occupancy = 2450 beds
 - Projected revenue @ 90% = **\$7,719,354.00**
- All Single rooms= 1754 beds
 - Projected revenue @ 90% =**\$5,584,669.20**

Current Enrollment as of 2/11/2021

Spring 2021	Spring 2020
1404	2326 (Pre Covid19)

Fall Assignments

Fall 2021	Fall 2020
(as of February 11,2021)	(as of March 12,2020)
809	733

Deferred Maintenance Progress

Category	10 Year Projections	Expenditure to Date	% Completed
HVAC	\$2,508,747.00	\$114,934.00	0.05%
Accessibility	\$2,158,135.00	\$171,523.00	0.01%
Interior	\$4,496,499.00	\$2,808,210.00	0.62%
Plumbling	\$1,717,317.00	\$63,300.00	0.04%
Fire/Life Safety	\$3,866,062.00	\$31,051.00	0.01%
Vert. Trans	\$401,970.00		
Electrical	\$2,345,417.00		
Exterior	\$1,251,759.00	\$671,287.00	0.54%
Exterior Glazing	\$918,773.00	\$45,720.00	0.05%
Site	\$13,697.00		
Total	\$19,678,376.00	\$3,906,025.00	0.20%

Gibbs Hall Update



Photo Credits: Alychia Cole, The FAMUAN Staff Reporter

